






- i Please review all available spare parts for this item, then contact us through the webform (found in the Help Centre in our website header). Let us know the SKU of each spare part you're interested in and the quantity you need.
- i The availability of the products may change.

Product image	SKU number	Product name	Available quantity
	<b>19026373</b>	<ul style="list-style-type: none"> <li> Śruba metalowa zamkowa</li> <li> Metal carriage screw</li> </ul>	<span style="color: red;">●</span> <b>0</b>
	<b>19026374</b>	<ul style="list-style-type: none"> <li> Zaślepka czarna plastikowa</li> <li> Black plastic cap</li> </ul>	<span style="color: red;">●</span> <b>0</b>
	<b>19027237</b>	<ul style="list-style-type: none"> <li> Klucz wygięty metalowy</li> <li> Bent metal wrench</li> </ul>	<span style="color: red;">●</span> <b>0</b>
	<b>19027736</b>	<ul style="list-style-type: none"> <li> Klucz metalowy płaski</li> <li> Metal flat key</li> </ul>	<span style="color: green;">●</span> <b>1</b>
	<b>19028471</b>	<ul style="list-style-type: none"> <li> Silnik elektryczny 1500W [MODEL:9540-230L AW]</li> <li> Electric motor 1500W [MODEL:9540-230L AW]</li> </ul>	<span style="color: red;">●</span> <b>0</b>

Product image	SKU number	Product name	Available quantity
	<b>19028564</b>	<ul style="list-style-type: none"> <li> Nakrętka motylkowa M6</li> <li> Wing nut M6</li> </ul>	● <b>0</b>
	<b>19028565</b>	<ul style="list-style-type: none"> <li> Zacisk metalowy gwintowany</li> <li> Threaded metal clamp</li> </ul>	● <b>0</b>
	<b>19028671</b>	<ul style="list-style-type: none"> <li> Plastikowa osłona</li> <li> Plastic kickback guard</li> </ul>	● <b>0</b>
	<b>19028792</b>	<ul style="list-style-type: none"> <li> Płytką PCB regulująca obroty</li> <li> PCB board regulating speed</li> </ul>	● <b>0</b>